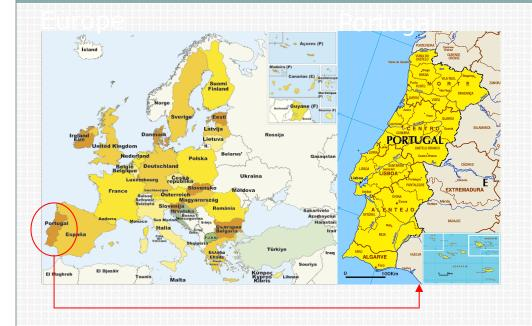
Ministry of Finance

PORTUGUESE ECONOMY

November 2011

GPEARI - Office for Strategic Planning, Economic Policy and International Affairs

Portugal: small open economy

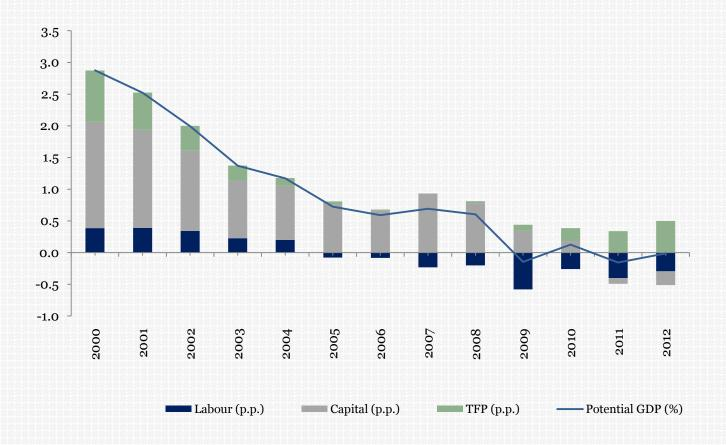


<u> </u>	
Share of EU27, in 2009	
Population	2.1%
Gross Domestic Product	1.4%
Exports	
Percentage of GDP	
in 1986	28,0%
in 2008	32,5%
Geographic Distribution in 2009	
EU-15	64.7
Non EU-15	35.3

Main Economic Events:

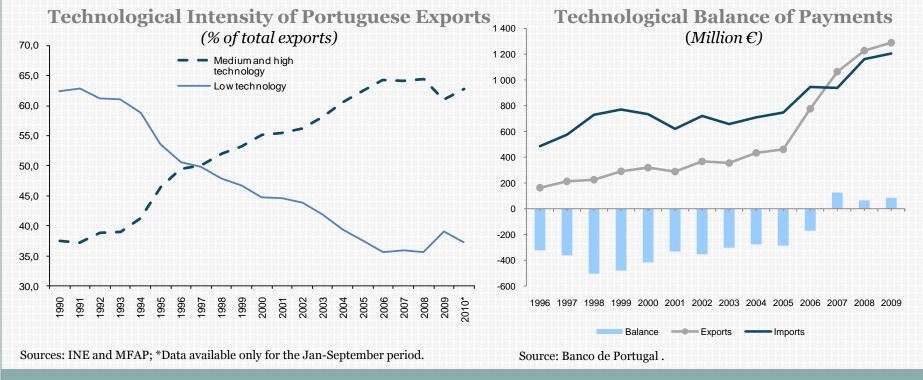
- 1986 Portugal joins the European Communities
- 1992 The Treaty of Maastricht is signed
- 1992 The Escudo enters into the European Monetary System
- 1993 The Single European market enters into force
- 1999 Portugal becomes a founding member of the euro area

1. Main Macroeconomic Indicators: Potential GDP



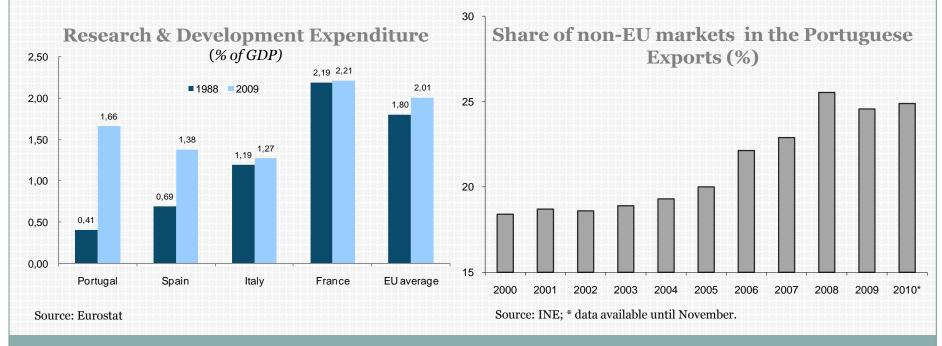
1. Main Macroeconomic Indicators: Exports Performance

- ❖ Increase in the importance of medium and high-tech exports;
- ❖ Positive Technological Balance of Payments since 2007.



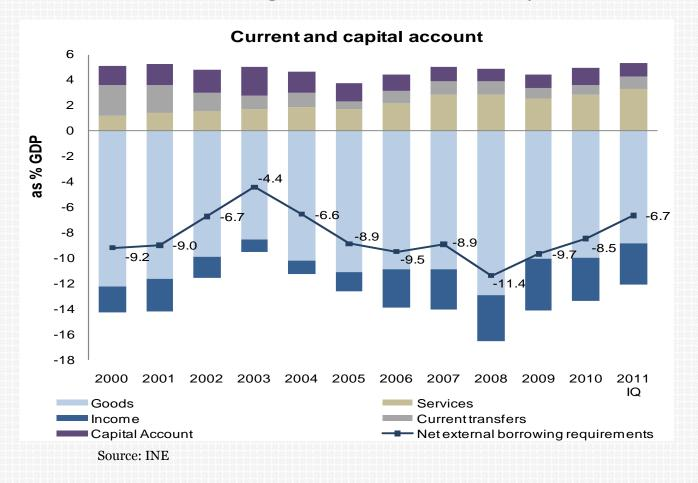
1. Main Macroeconomic Indicators: Exports Performance

- ❖ Big Effort in R&D investment Eurostat (Nov, 2010): "Among the EU27, the highest proportions of enterprises with innovation activity in this period [between 2006 and 2008] were recorded in Germany (80% of enterprises), Luxembourg (65%), Belgium and Portugal (both 58%) and Ireland (57%)."
- ❖ Diversification of Portuguese Exports to non-EU markets.



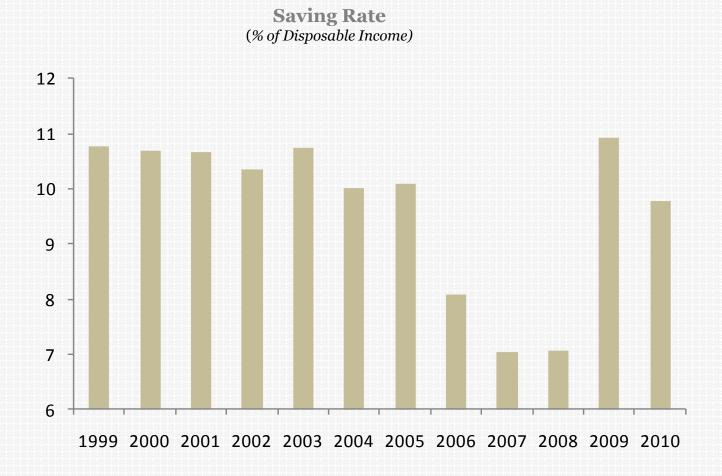
1. Main Macroeconomic Indicators: Most Recent Data

• ... and a decline in financing needs of the economy

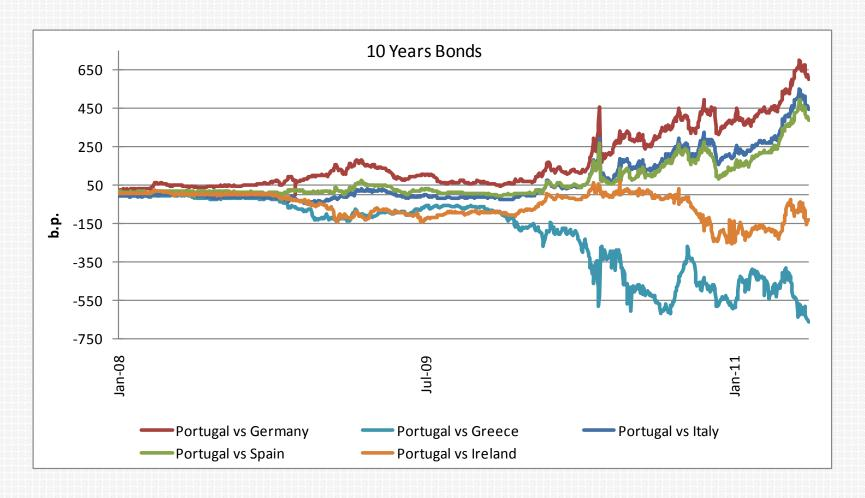


1. Main Macroeconomic Indicators: Saving Rate

... and a increase in saving rate



Increase in sovereign market (became unsustainable)

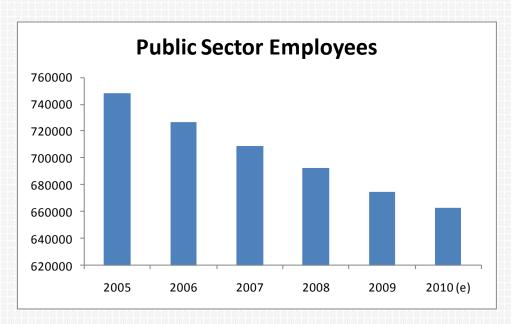


STRUCTURAL CHANGES SINCE 2005

Policy Response: Deepening the Structural Reforms launched before the crisis to Promote Competitiveness and Economic Growth

Reform of Public Administration

✓ Public Administration Resizing and Human Resources Management Improvement



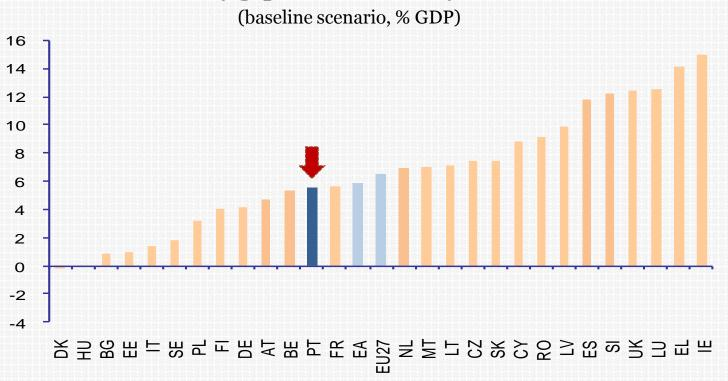
- ✓ Simplex Programme;
- ✓ e-Government;
- ✓ Governance Indicators and Improved Business Environment (internationally recognized; e.g., World Bank Governance Indicators, 2008; Doing Business 2011 Report)

Source: MF.

Further Policy Response: Social Security

Reform of Social Security System, which placed Portugal in a good relative position in terms of fiscal sustainability.

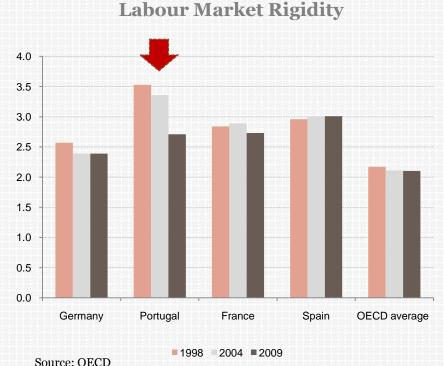




Source: European Commission, "The Long-term Sustainability of Public Finances in the European Union", 2009 EE no.9 and Commission Services.

Further Policy Response: Labour Market

Positive effect of the reform of the Labour Law on market dynamics



Note: This indicator is calculated on a scale from o (less restrictive) to 6 (more restrictive).

The OECD index on EPL (employment protection legislation) improved significantly after the labour market reform of 2009.

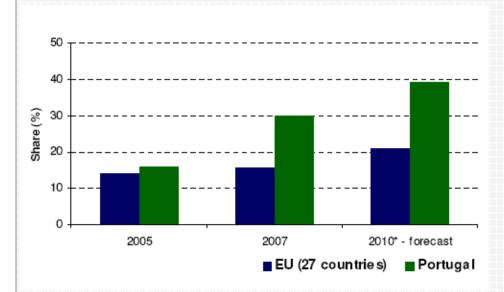
Current priority: improve competitiveness in the short run -> Control unit labour costs

- ✓ Wage restraints in the public sector will be kept in place private sector tends to follow;
- ✓ Strengthen the link between wage setting and productivity dynamics;
- ✓ Decrease employers' social security contributions (not possible at the current juncture).

Encourage the return to work and reduce long-term unemployment

Further Policy Response: Energy Strategy

Electricity generated from renewable sources (as % of gross electricity consumption)



Sources: BdP and INE

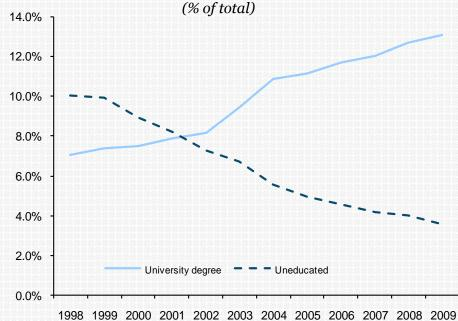
National Energy Strategy 2020

- Promoting renewable energy:
 Portugal has now a leading role in the use of renewable sources of energy (e.g., wind, hydro systems and sunlight);
- Consolidating the electrical mobility programme;
- Promoting smart grids: energy transport networks;
- Improving energy efficiency;
- Increasing competition in energy markets;
- Introducing green taxation measures.

Further Policy Response: Human Capital

Qualifications as a key factor for productivity

Qualification of the Labour Force: University degree and uneducated



Sources: I NE and MF.

Number of graduates in the labour force increased sharply

Some measures already implemented

Basic and Secondary Education:

- English teaching generalised tin basic education
- Thorough technological upgrade of schools
- ICT: PC *Magalhães* and broadband for students
- Programme of entrepreneurship education

Higher Education:

- Reorganisation of universities;
- Internationalisation: R&D partnerships
- Financial support to postgraduates
- 1,000 new doctorates hired by Universities

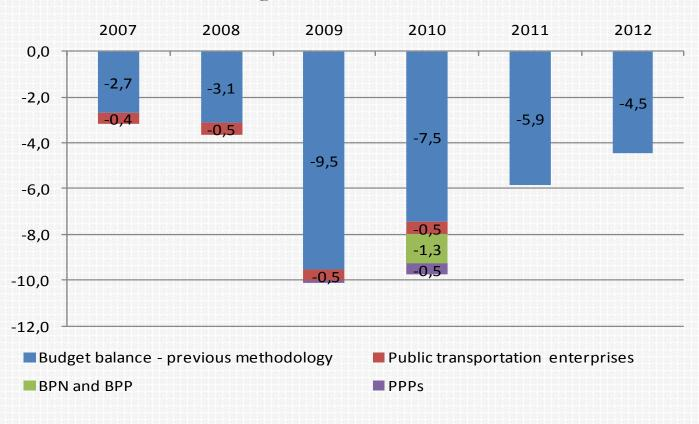
Qualifications and employability:

• New Opportunities Initiative: qualify 1 million working people by 2010.

Budget balance

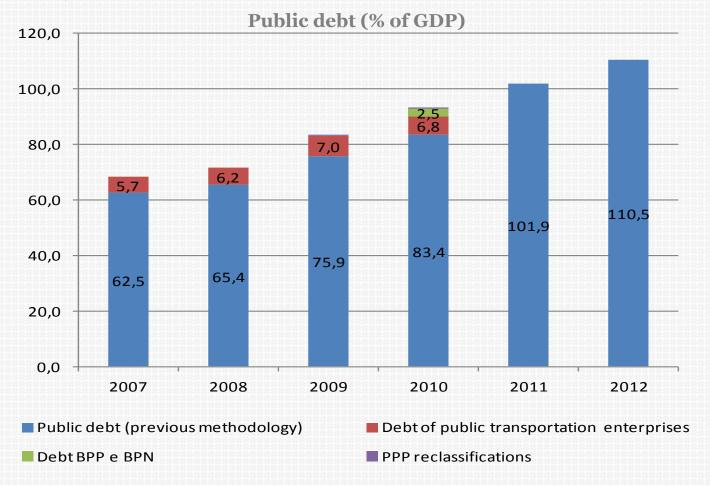
The budget deficit increased sharply in 2009 some methodological changes have occurred

Budget Balance (% of GDP)



Sources: Eurostat (EDP), MF

Public debt



Sources: Eurostat (EDP), MF.

ECONOMIC AND FINANCIAL ADJUSTMENT PROGRAMME

MAY 2011
MAIN GUIDELINES

Main challenges faced by the Portuguese economy:

- ✓ Consolidate public finances;
- ✓ Promote economic growth and correct macroeconomic imbalances;
- ✓ Strengthen the financial sector and improve the financing conditions of the economy.

The Programme is based on three pillars:

- ✓ Ambitious fiscal adjustment strategy;
- ✓ Comprehensive set of structural reforms;
- ✓ Safeguarding the financial sector against disorderly deleveraging through market-based mechanisms supported by back-up facilities.

Fiscal Adjustment

- Targets
 - ✓ Public Deficit (%GDP): 5.9% in 2011, 4.5% in 2012 and 3% in 2013;
 - ✓ Public Debt: stabilisation by 2013.
- Positive Primary Balance already in 2012

A) Reduction of Expenditure:

- Freezing of wages in the public sector and freezing of pensions until 2013 (except for lowest pensions);
- Special contribution over pensions above €1500;
- Civil servants reduction (1%/year in central adm. and 2%/year in local and reg. adm.);
- Tighter cost control on Health, Education and Defence;
- Reduce costs of health benefit schemes for State employees;
- Rationalisation in Public Administration;
- Reduction of expenditure on social benefits (including UB);
- Costs reduction in SOEs and Other Public Entities and Bodies;
- Reduction in transfers to local and regional governments;
- Reduction of capital expenditure.

C) Accelerate the privatization programme

B) Increase of Revenue:

- Freeze in tax expenditure;
- Reduction of tax benefits and deductions in personal and corporate income taxes;
- Set tighter limits to lower taxation in regional administration;
- Apply personal income taxes to all types of cash social transfers and ensure convergence of personal income tax deductions applied to pensions and labour income;
- Rationalisation of VAT tax structure:
- Review of excise taxes (tobacco, vehicles, electricity) and indexation to core inflation;
- Combat to informality and tax evasion;
- Reassessment of property values; reduction of temporary exemptions of the recurrent property tax (IMI); gradual rebalance of taxation on real estate.

Broad scope of application: central, regional and local administration

Structural reforms

Deepening of reforms to boost potential growth, create jobs, and improve competitiveness

Fiscal-Structural Measures

Following the **amendment of the Budgetary Framework Law**, recently approved by the Parliament, which includes a multi-annual framework with expenditure and budget balance rules:

- Further *integrate the budget process*, in particular in what concerns SOEs and PPPs, and reinforce monitoring/assessment mechanisms;
- Improve transparency (additional information provided on a regular and comprehensive basis): arrears, budget execution, number of civil servants;
- Reinforce the monitoring powers of the Ministry of Finance;
- Set up the Fiscal Council;
- Fully adapt the local and regional financing framework to the principles and rules adopted by the recently revised Budgetary Framework Law.

State-Owned Enterprises (SOEs)

Operational costs reduction; Comprehensive assessment of tariffs structure; Tighter debt ceilings; Strength of governance in accordance with international best practices; Report reviewing the operations and finances of SOEs; no additional SOEs will be created until this review is completed.

Public Private Partnerships (PPPs)

Assessment of the 20 most significant PPP contracts; Assess the feasibility to renegotiate any PPP or concession contract to reduce the Government financial obligations; Detailed study to identify major contingent liabilities; Strengthened legal and institutional framework for assessing fiscal risks; Commitment of avoiding engaging in any new PPP or concession before the completion of the review and the legal and institutional reforms.

Public Administration: improvement in business environment at central, regional and local levels

- Reduction of management positions and administrative units (by 15%);
- Cost/benefit analysis of all public and quasipublic entities (foundations, associations and other bodies); identification of potential duplication of services;
- Regulate by law the creation and functioning of these entities;
- Reorganisation of local government administration.

Fiscal devaluation: Reducing labour costs and boost competitiveness

- Reduction of the social security contribution compensated by tax measures (that do not affect negatively competitiveness) and by additional permanent cuts in public expenditure;
- •Budget neutral recalibration of the tax system;

Labour Market

- Implementation of the Agreement with Social Partners;
- Severance payments;
- Definition of dismissals;
- Promote the use of flexible working time arrangements;
- Wage Setting;
- Review of unemployment benefits, including by introducing a declining profile of benefits over the unemployment spell;
- Review of employment protection legislation, fostering flexibility;
- Clarification of criteria underlying collective agreements extension.

Education: Improve the quality of secondary education and of vocational education and training; facilitate labour market matching; tackle early school leaving; raise the quality of human capital

Public Procurement: review of the legal framework and reinforcement of transparency and efficiency of public spending.

Business Environment: reinforce previous measures of simplex programme, extending it to all levels of public administration.

Goods and Services Markets

(energy, telecommunications, postal services, transports)

- Elimination of "golden-shares" and other special rights to the State in publicly quoted companies;
- Foster competition, namely in the energy and telecommunications sectors;
- Reduction in the number of regulated professions.

Housing Market

- Promote the rental market;
- Reduce incentives to households indebtedness:
- Foster labour mobility.

Judicial System

Health: improve efficiency and effectiveness in the health care system; increase moderating fees; reduce tax allowances substantially; reinforce means-testing mechanisms; reduce public expenditure on pharmaceuticals.

STATE BUDGET 2012

Macro Scenario

GDP is expected to fall by 2.8% in 2012; All domestic demand components are expected to decline in 2012; GDP is seen to resume a positive growth trend from mid-2013 onwards

Budget 2012 - Macro Scenario			
	2011	2012	
GDP	-1.9	-2.8	
Private consumption	-3.5	-4.8	
Public consumption	-5.2	-6.2	
Investment (GFCF)	-10.6	-9.5	
Exports	6.7	4.8	
Imports	-4.5	-4.3	
Unemployment rate (% labour force)	12.5	13.4	
Inflation rate (%)	3.5	3.1	

Public Finances

Deficit target for 2012 was set at 4.5% of GDP, a reduction of around €2.5bn in the budget deficit vis-à-vis previous year;

Fiscal consolidation will be based on current primary expenditure, which is forecasted to decrease by 2.4p.p. of GDP in 2012;

Primary balance will be positive for the first time since 1999:

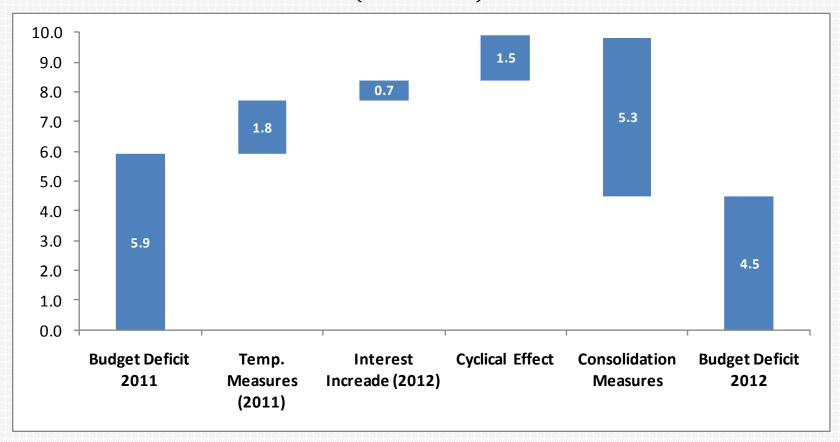
Budget 2012 - Main Indicators					
	2011		201	2	
	EUR million	% GDP	EUR million	% GDP	
Total Expenditure	84,431	49.3	79,557	47.0	
of which:					
Current primary expenditure	70,333	41.1	65,545	38.7	
Interest payments	7,296	4.3	8,824	5.2	
Capital spending	6,802	4.0	5,188	3.1	
Total Revenues	74,411	43.4	72,000	42.5	
of which:					
Taxes and social contributions	61,492	35.9	61,481	36.4	
Budget Balance	-10,020	-5.9	-7,557	-4.5	
Primary Balance	-2,724	-1.6	1,267	0.7	

Important dates: 2012 general vote on the budget expected for November 4 th and final vote for November 29 th.

State Budget for 2012

Budget deficit

(2011 - 2012)



General Government Account (national accounts basis)

	% of GDP		Change in p.p. of GDP			
	2010	2011	2012	2010	2011	2012
Current revenue	38.9	40.4	41.2	0.1	1.5	8.0
Tax revenue	22.2	23.4	24.4	0.5	1.2	0.9
Taxes on production and imports	13.3	14.0	15.2	0.7	0.7	1.2
Taxes on income and wealth	8.9	9.5	9.2	-0.2	0.6	-0.2
Social contributions	12.2	12.5	12.0	-0.3	0.2	-0.5
Other current revenue	4.4	4.5	4.9	-0.2	0.0	0.4
Capital revenue	2.7	3.1	1.4	1.8	0.4	-1.7
Total revenue	41.6	43.4	42.5	1.8	1.9	-0.9
Current expenditure	45.7	45.3	43.9	-0.1	-0.4	-1.4
Intermediate consumption	5.0	4.6	4.6	0.1	-0.4	0.0
Compensation of employees	12.2	11.6	10.0	-0.4	-0.6	-1.6
Social transfers	21.9	21.7	21.1	0.0	-0.2	-0.7
Subsidies	0.7	0.9	1.0	-0.1	0.2	0.1
Interest	3.0	4.3	5.2	0.1	1.3	1.0
Other current expenditure	2.8	2.2	2.1	0.3	-0.6	-0.1
Capital expenditure	5.6	4.0	3.1	1.5	-1.7	-0.9
Gross fixed capital formation	3.6	2.4	2.1	0.6	-1.2	-0.3
Other capital expenditure	2.1	1.6	0.9	0.9	-0.5	-0.6
Total expenditure	51.3	49.3	47.0	1.5	-2.0	-2.3
Overall balance	-9.8	-5.9	-4.5	0.4	3.9	1.4
Current primary expenditure	42.7	41.1	38.7	-0.2	-1.6	-2.3
Primary expenditure	48.3	45.0	41.8	1.3	-3.3	-3.3
Current primary balance	-3.8	-0.7	2.5	0.3	3.1	3.2
Primary balance	-6.8	-1.6	0.7	0.5	5.2	2.3

Sources: NSI and Ministry of Finance.

Measures for 2012

(no policy change)

	Progra	Programme		udget
	201	2012		12
	10^6 Euro	% GDP	10^6 Euro	% GDP
Reduction of expenditure	4 506	2.7	7 460	4.4
Compensation of employees	740	0.4	2 694	1.6
Social transfers	1 073	0.6	2 066	1.2
Social transfers in kind	684	0.4	1 000	0.6
Intermediate consumption	702	0.4	690	0.4
Subsidies	312	0.2	88	0.1
Other current expenditure	150	0.1	0	0.0
Capital expenditure	846	0.5	923	0.5
Increasing of revenue	1 535	0.9	2 890	1.7
Taxes on production and imports	1 085	0.6	2359	1.4
Taxes on income and wealth	450	0.3	683	0.4
Social Contributions	:	:	-335	-0.2
Non-tax revenue	:	:	183	0.1
Total	6 041	3.6	10350	6.1
			s	
Impact vis-à-vis previous year	5073.0	3.0	9042.3	5.3

2012 Budget - Main Policy Measures

On the expenditure side:

- a) Reduction in public sector wage bill €2.7bn (1.6% of GDP). Mainly through:
 - i) Wage freezing (maintaining the 5% on average wage cut of 2011);
 - ii) Reduction in number of public sector workers (close to 10,000 workers);
 - iii) Elimination of the holiday and Christmas payments (yearly salary is paid in 14 equal installments, this measure fully cuts 2 of those payments, equivalent to a pay cut of over 14%);
- b) Cuts in social transfers. Social payments will be reduced by €2.1bn (1.2% of GDP), mainly through the cut of two pension payments out of the 14 yearly payments. Social payments in kind will be cut by €1bn (0.6% of GDP), mainly through reductions in health related spending;
- c) Cuts in intermediate consumption amounting to €690m (0.4% of GDP), and in subsidies, €88m (0.1% of GDP);
- d) Cuts in expenditures of public institutes, SOEs and Local and Regional Government, €923m (0.5% of GDP).

On the revenue side:

- a) Change in the VAT rate structure for most goods and services VAT will increase from 6% to 23% and from 13% to 23%;
- b) Increase in property taxes (lower exemptions, higher rates, revaluations);
- c) Increase in specific consumption taxes (for example tobacco and excise taxes on electricity);
- d) Benefits and deductions will be strongly limited or cut, both in personal and corporate income taxes;
- e) Households with higher taxable incomes will pay a special tax of 2.5%. The tax on capital gains will increase from 20% to 21.5%;
- f) Corporate profits above €1.5m will be subject to a surtax of 3%. Profits above €10m will be subject to a 5% surtax.

70% of the adjustment will come from the expenditure side.

Structural Agenda

Economic growth should be supported by the ongoing structural reforms:

- (i) increased flexibility in the labour market:
- Reduction in severance payments (from 36 days per year to 20 days per year with a cap of 12 months)
- Individual dismissals linked to productivity objectives
- Reduction of the maximum duration of unemployment insurance benefits to no more than 18 months
- (ii) stronger competitive environment in the product market, through changes in:
 - New Competition Law,
 - New Competition and Regulation Court
 - Privatizations Programme
 - The end of golden shares and special rights
 - The ability for the private sector to increase daily working hours by 1/2 hour
- (iii) reduction of the weight of the state in the economy:
 - Reduction of 15% of the SOE's Operating Costs and 20% decrease on the number of companies
 - Number of Managers in the Public Service to be reduced from 6,286 to 4,575 (-27%)
 - Number of Administrative Units to be reduced from 359 to 217 (-40%)
- (iv) rental market reform
- (v) Judicial system reform:
 - New Arbitration Law
 - New out-of-court procedures for companies
 - New Insolvency Law
- (vi) goods and services markets:
- Increase on Transportation tariffs by 15% and road map for the phasing out of regulated tariffs for electricity and gas